

## Lesson 9: Ledger Lines

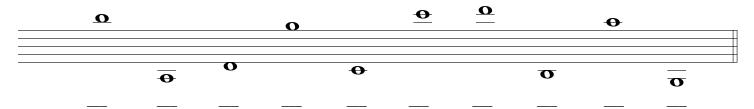
**Ledger lines** extend the staff upward and downward, to allow notes to be written beyond the five lines of the staff. The following shows examples of notes that can be written above and below the staff using ledger lines.



1. Draw a treble clef at the beginning of the staff and write the letter name of each note.



2. Draw a bass clef at the beginning of the staff and write the letter name of each note.



3. Draw the indicated notes. Use ledger lines to draw the specified number of pitches without duplication.

